



ENKELFAN 310 EEC

GENERAL DATA



CENTRIFUGAL FAN WITH EXTERNAL ROTOR EC MOTOR

MANUFACTURING FEATURES

Plug-type fan with self-cleaning impeller with back curved blades (backward), high performance and single inlet, direct driven. Dynamically balanced to minimize noise and vibration. Polyamide reinforced impeller for models 155 and 190 and aluminum plate for the rest.

High efficiency, low noise external rotor EC motor. Speed control through a 0-10V or PWM signal. Single-phase 230V 50 / 60Hz power supply for models 155 to 310 and three-phase 400V 50 / 60Hz for sizes 355 and 450. IP44 motor and class B insulation. Frame and motor support arms made of galvanized steel.

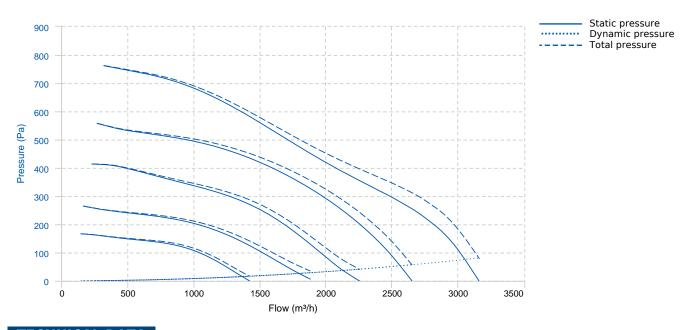
APPLICATIONS

Air conditioners, plenums. Working temperature range from -20 $^{\rm o}$ C to 60 $^{\rm o}$ C.

UNDER REQUEST

• Fan (size between 250 and 450) with k-factor reading.

PERFORMANCE CURVE



TECHNICAL DATA

Fan								
RPM	2350	Approx. weight	13 kg	Max. Flow	3160 m³/h			
Motor								
Power	0.36 kW	RPM	2350	I max. (230V)	1,7 A	Approx. weight	5 kg	





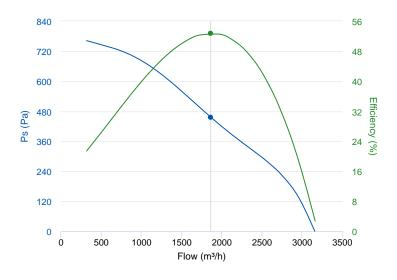
v8.3.0



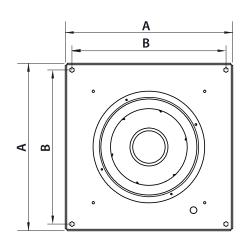


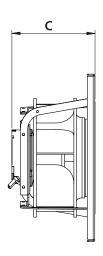
ERP DATA

Fan data sheet				
Fan type	Centrifugal fan backward blades without casing			
Installation category	A: Outlet and Inl	et free discharge		
Efficiency category	Static			
The fan has to be installed with VF	No			
Motor power (kW)	0.36			
	Fan values	ERP Requirements 2015		
Max. efficiency (%)	52.68	48.22		
Efficiency grade (N)	66.46	62		
Pabs (kW)	0.487			
Flow (m³/h)	1865.27			
Static pressure (Pa)	455.5			
Speed (m/s)	10			
Specific ratio	1.00			



DIMENSIONS





Dimensior	ıs (mm)				
А	450	В	414	С	223.7







WIRING DIAGRAM

N°	Signal Señal	Colour Color	Specification Especificación
1	L	Brown Marrón	AC 220V/50Hz
2	N	Blue Azul	AC 220V/50Hz
3	Pe	Yellow-Green Amarillo-Verde	=

N°	Signal Señal	Colour Color	Specification Especificación
1	GND	Blue Azul	Ŧ
2	Vsp	Yellow Amarillo	0-10 V/PWM
3	Vcc	Red Rojo	DC 10V
4	FG	White Blanco	1 Pulse/R

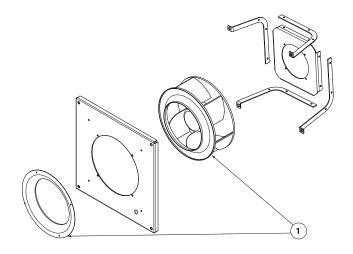
ACCESSORIES



SPEED CONTROLLER WITH SAFETY SWITCH FOR EEC MOTOR PMR 25A

REF: PMREEC

SPARE PARTS



	Code	Model	Qt y
1	241353017	MOTOR-FAN+INLET CONE Ø315 230V 50/60Hz	x1



